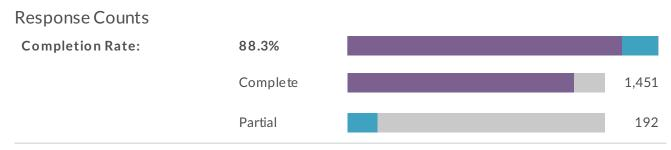
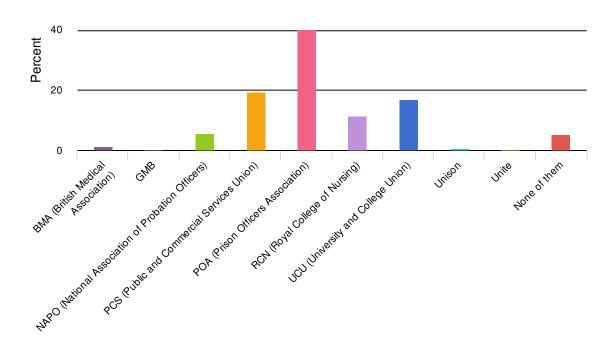
Report for Joint Unions in Prisons 2019

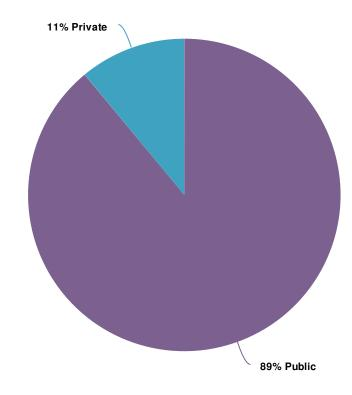


1. Are you a member of any of the following unions? (Tick all that apply)



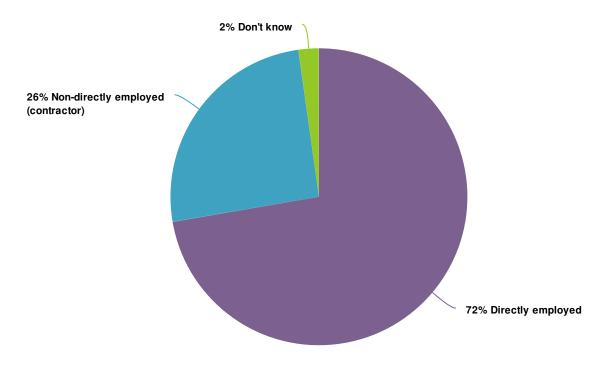
Value	Percent	Responses
BMA (British Medical Association)	1.3%	21
GMB	0.3%	4
NAPO (National Association of Probation Officers)	5.6%	89
PCS (Public and Commercial Services Union)	19.4%	306
POA (Prison Officers Association)	40.3%	635
RCN (Royal College of Nursing)	11.4%	179
UCU (University and College Union)	17.0%	268
Unison	0.8%	12
Unite	0.3%	5
None of them	5.3%	83

2. Do you work in a private or a public sector prison?



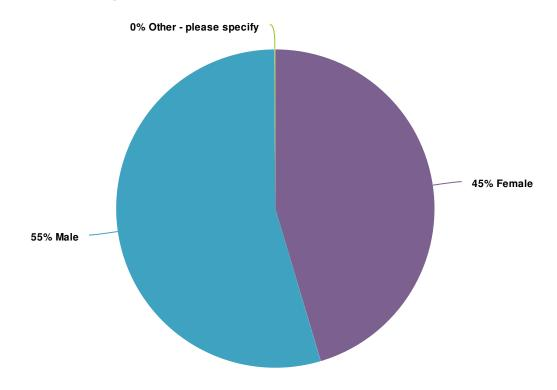
Value	Percent	Responses
Public	89.0%	1,387
Private	11.0%	172

3. Are you a directly or non-directly employed (contract) worker in your prison?



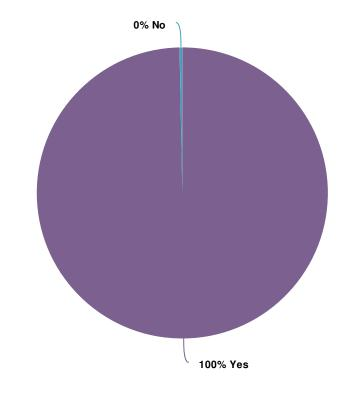
Value	Percent	Responses
Directly employed	72.3%	1,111
Non-directly employed (contractor)	25.5%	392
Don't know	2.2%	34

4. Please select your gender



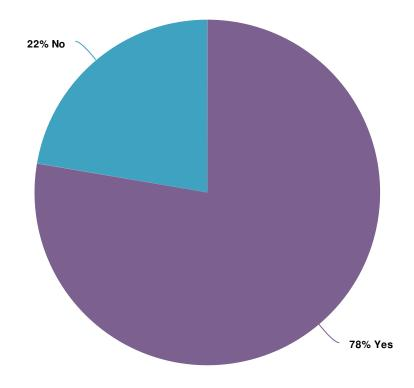
Value	Percent	Responses
Female	45.4%	710
Male	54.5%	852
Other - please specify	0.1%	2

5. Does your gender identity match the sex registered at your birth?



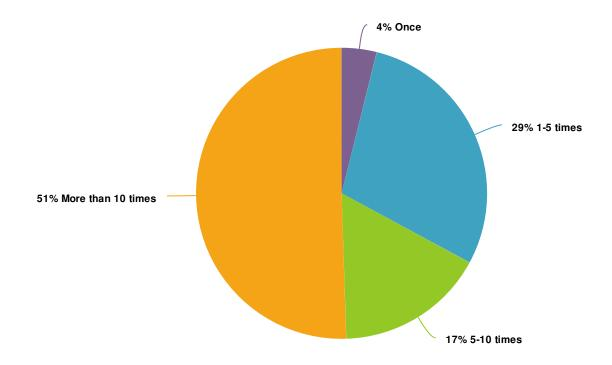
Value	Percent	Responses
Yes	99.7%	1,553
No	0.3%	5

6. Have you personally experienced verbal abuse from a prisoner in the last 12 months?



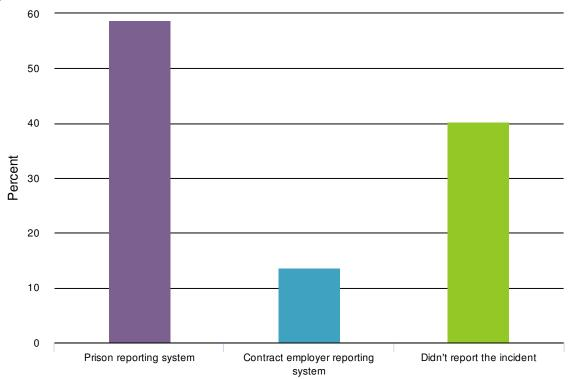
Value	Percent	Responses
Yes	77.7%	1,200
No	22.3%	345

7. How many times have you experienced verbal abuse from a prisoner in the last 12 months?



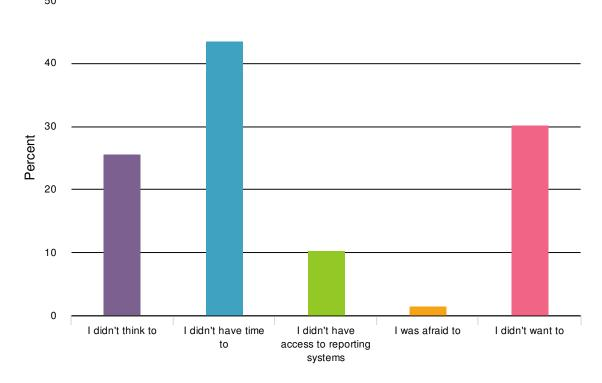
Value	Percent	Responses
Once	3.9%	28
1-5 times	29.0%	208
5-10 times	16.6%	119
More than 10 times	50.5%	362

8. Thinking about the most recent incident, how did you report it? (Tick all that apply)



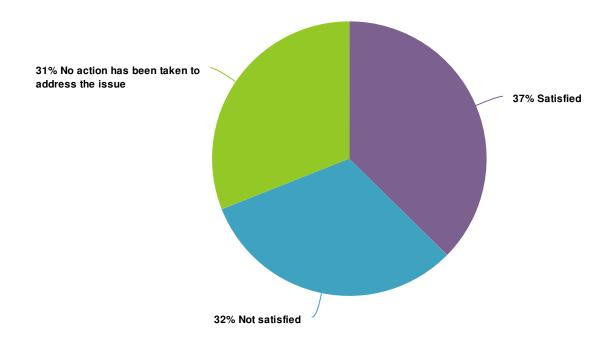
Value	Percent	Responses
Prison reporting system	58.8%	423
Contract employer reporting system	13.6%	98
Didn't report the incident	40.3%	290

9. Why didn't you report the incident?



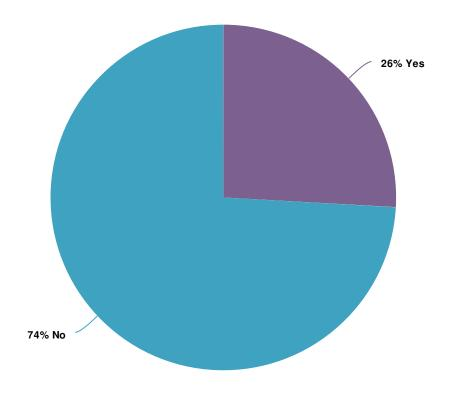
Value	Percent	Responses
I didn't think to	25.6%	67
I didn't have time to	43.5%	114
I didn't have access to reporting systems	10.3%	27
I was afraid to	1.5%	4
I didn't want to	30.2%	79

10. Were you satisfied with the action taken by the prison or your employer (if different) to prevent repetition of the incident?



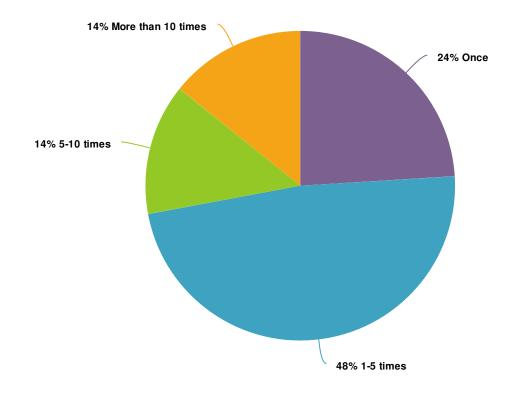
Value	Percent	Responses
Satisfied	37.4%	168
Not satisfied	31.6%	142
No action has been taken to address the issue	31.0%	139

11. Have you personally experienced physical violence from a prisoner in the last 12 months?



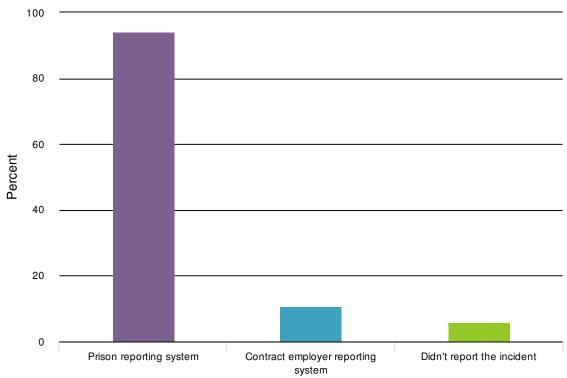
Value	Percent	Responses
Yes	25.9%	394
No	74.1%	1,125

12. How many times have you experienced physical violence from a prisoner in the last 12 months?



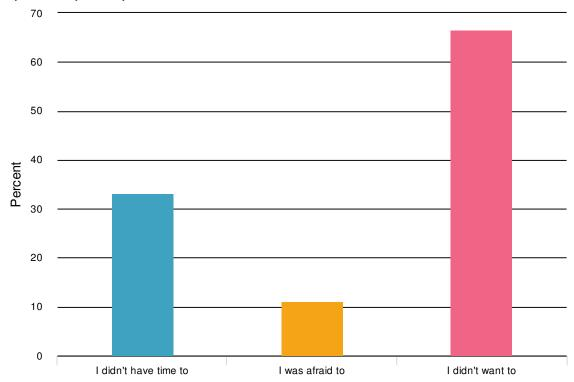
Value	Percent	Responses
Once	24.0%	49
1-5 times	48.0%	98
5-10 times	13.7%	28
More than 10 times	14.2%	29

13. Thinking about the most recent incident, how did you report it? (Tick all that apply)



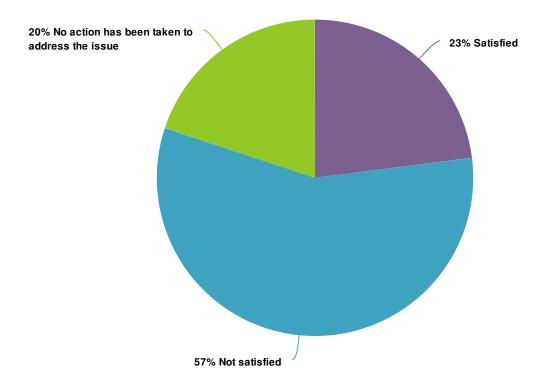
Value	Percent	Responses
Prison reporting system	94.1%	193
Contract employer reporting system	10.7%	22
Didn't report the incident	5.9%	12

14. Why didn't you report the incident?



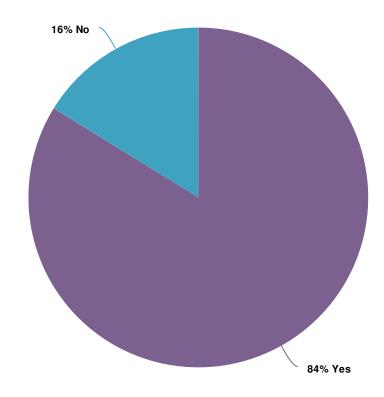
Value	Percent	Responses
I didn't have time to	33.3%	3
I was afraid to	11.1%	1
I didn't want to	66.7%	6

15. Were you satisfied with the action taken by the prison or your employer (if different) to prevent repetition of the incident?



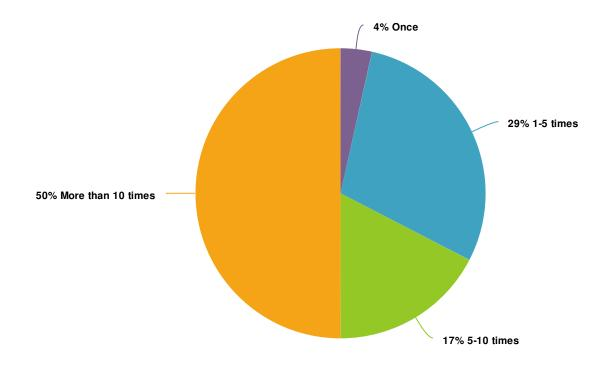
Value	Percent	Responses
Satisfied	23.0%	44
Not satisfied	57.1%	109
No action has been taken to address the issue	19.9%	38

16. Have you seen a prisoner be verbally aggressive with another prison worker in the last 12 months?



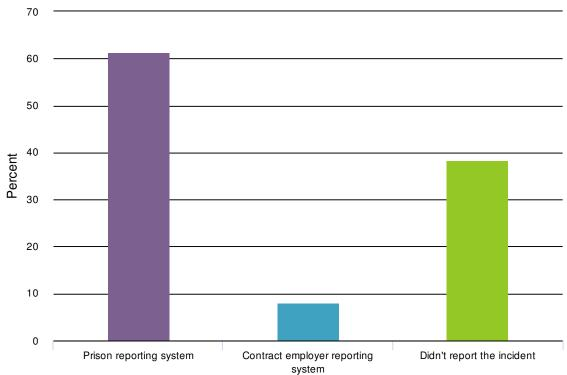
Value	Percent	Responses
Yes	83.8%	1,263
No	16.2%	244

17. How many times have you seen a prisoner be verbally aggressive to another prison worker in the last 12 months?



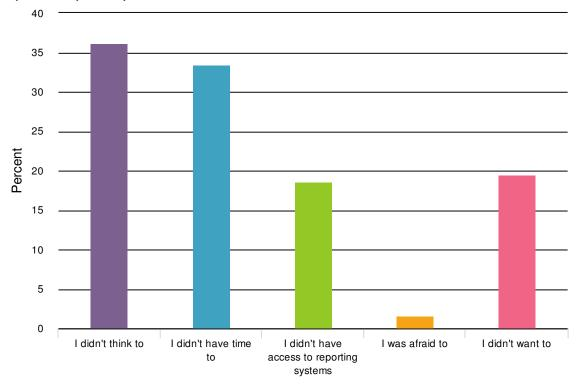
Value	Percent	Responses
Once	3.5%	26
1-5 times	29.1%	216
5-10 times	17.4%	129
More than 10 times	50.0%	371

18. Thinking about the most recent incident, how did you report it? (Tick all that apply)



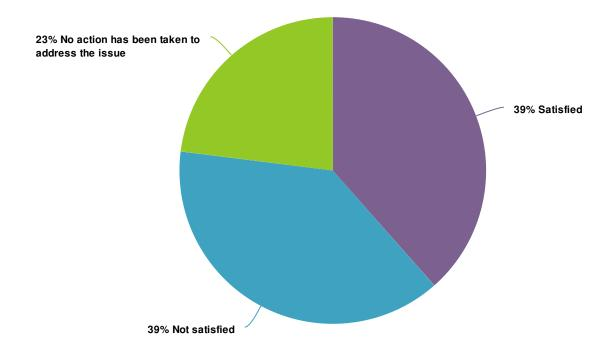
Value	Percent	Responses
Prison reporting system	61.2%	454
Contract employer reporting system	8.0%	59
Didn't report the incident	38.4%	285

19. Why didn't you report the incident?



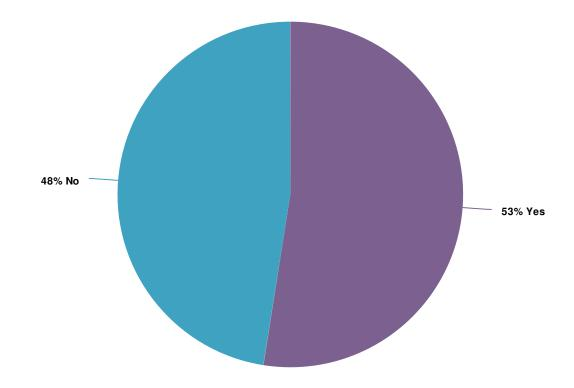
Value	Percent	Responses
I didn't think to	36.2%	93
I didn't have time to	33.5%	86
I didn't have access to reporting systems	18.7%	48
I was afraid to	1.6%	4
I didn't want to	19.5%	50

20. Were you satisfied with the action taken by the prison or your employer (if different) to prevent repetition of the incident?



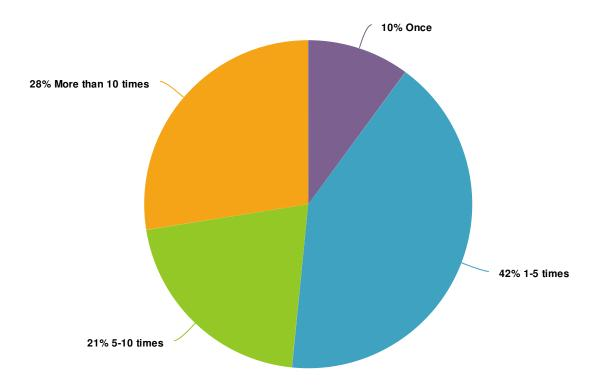
Value	Percent	Responses
Satisfied	38.5%	177
Not satisfied	38.5%	177
No action has been taken to address the issue	23.0%	106

21. Have you seen a prisoner be physically violent towards another prison worker in the last 12 months?



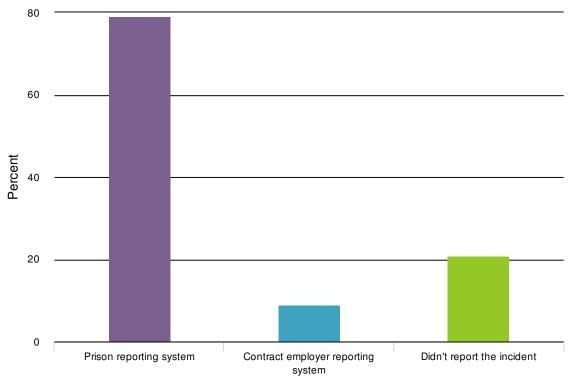
Value	Percent	Responses
Yes	52.5%	783
No	47.5%	708

22. How many times have you seen a prisoner be physically violent to another prison worker in the last 12 months?



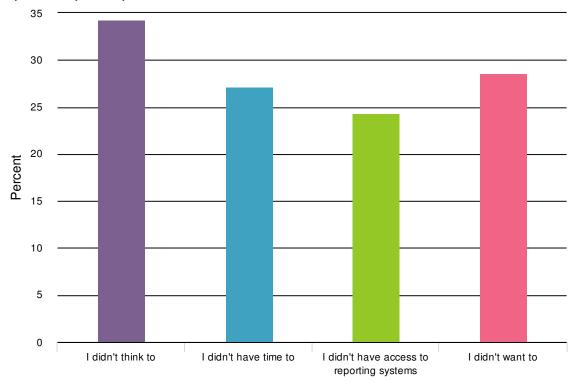
Value	Percent	Responses
Once	10.1%	41
1-5 times	41.5%	169
5-10 times	20.9%	85
More than 10 times	27.5%	112

$23.\, Thinking$ about the most recent incident, how did you report it? (Tick all that apply)



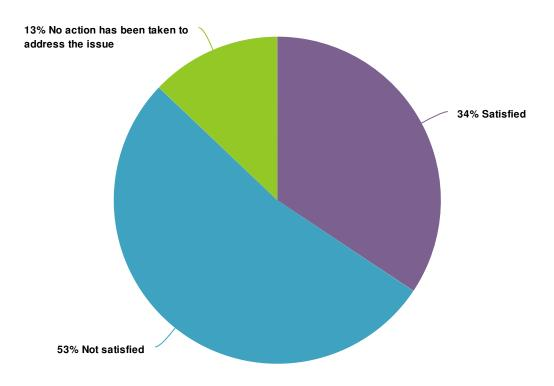
Value	Percent	Responses
Prison reporting system	79.1%	322
Contract employer reporting system	9.1%	37
Didn't report the incident	20.9%	85

24. Why didn't you report the incident?



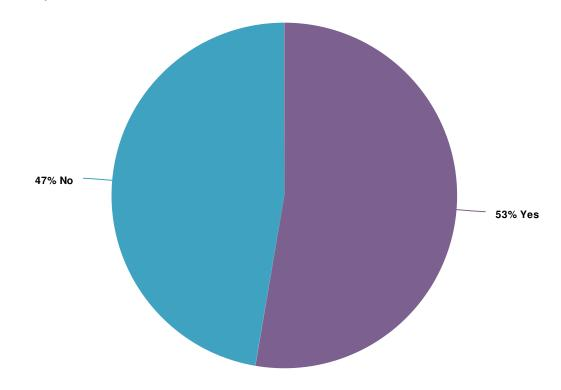
Value	Percent	Responses
I didn't think to	34.3%	24
I didn't have time to	27.1%	19
I didn't have access to reporting systems	24.3%	17
I didn't want to	28.6%	20

25. Were you satisfied with the action taken by the prison or your employer (if different) to prevent repetition of the incident?



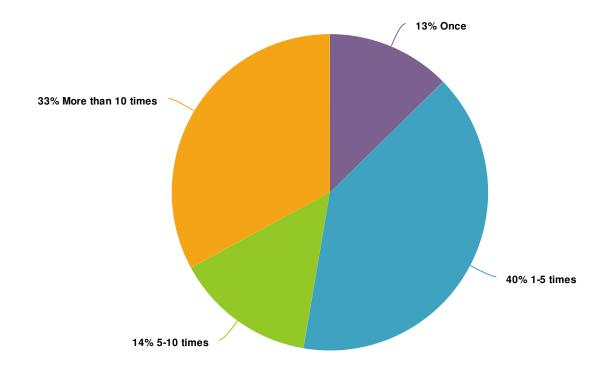
Value	Percent	Responses
Satisfied	34.4%	112
Not satisfied	52.8%	172
No action has been taken to address the issue	12.9%	42

26. Have you personally been exposed to Psychoactive Substances (sometimes known as Spice, NPS or PS)?



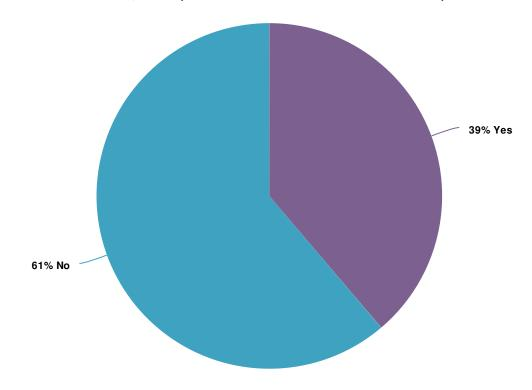
Value	Percent	Responses
Yes	52.7%	779
No	47.3%	699

27. How many times have you been exposed to Psychoactive Substances in the last 12 months?



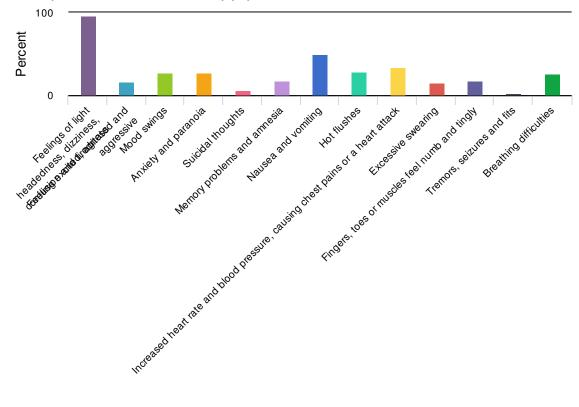
Value	Percent	Responses
Once	12.7%	57
1-5 times	40.0%	180
5-10 times	14.4%	65
More than 10 times	32.9%	148

28. In the last 12 months, have you become ill as a result of the exposure?



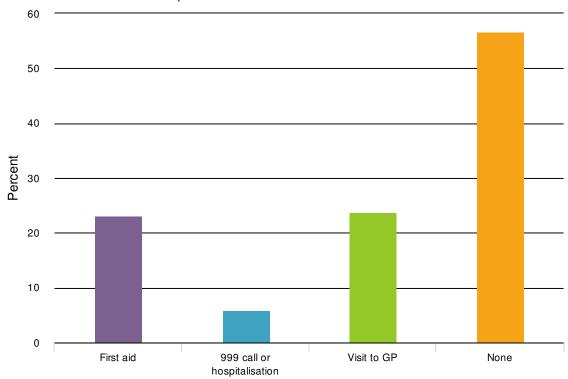
Value	Percent	Responses
Yes	38.8%	175
No	61.2%	276

29. In the last 12 months, have you experienced any of the following symptoms as a result of exposure? (tick all that apply)



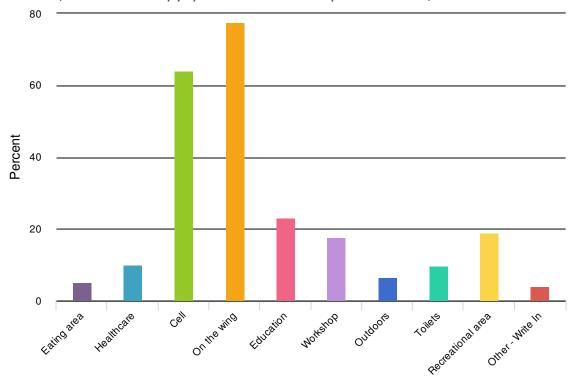
Value	Percent	Responses
Feelings of light headedness, dizziness, confusion and tiredness	96.6%	168
Feeling excited, agitated and aggressive	16.1%	28
Mood swings	27.6%	48
Anxiety and paranoia	27.6%	48
Suicidal thoughts	6.3%	11
Memory problems and amnesia	17.8%	31
Nausea and vomiting	49.4%	86
Hot flushes	28.2%	49
Increased heart rate and blood pressure, causing chest pains or a heart attack	34.5%	60
Excessive swearing	15.5%	27
Fingers, toes or muscles feel numb and tingly	17.8%	31
Tremors, seizures and fits	2.9%	5
Breathing difficulties	25.9%	45

30. In the last 12 months, have you required any of the following types of medical assistance as result of the exposure?



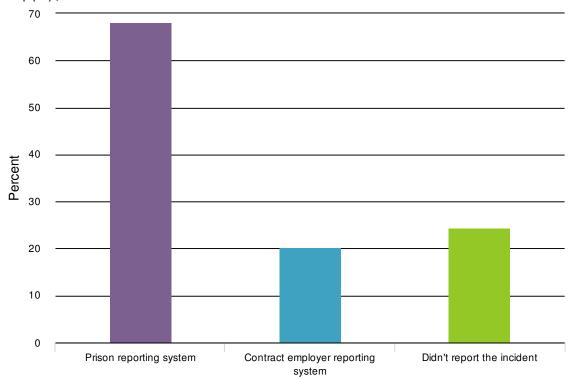
Value	Percent	Responses
First aid	23.1%	40
999 call or hospitalisation	5.8%	10
Visit to GP	23.7%	41
None	56.6%	98

31. In the last 12 months, where have you been exposed to psychoactive substances? (Tick all that apply if there are multiple incidents)



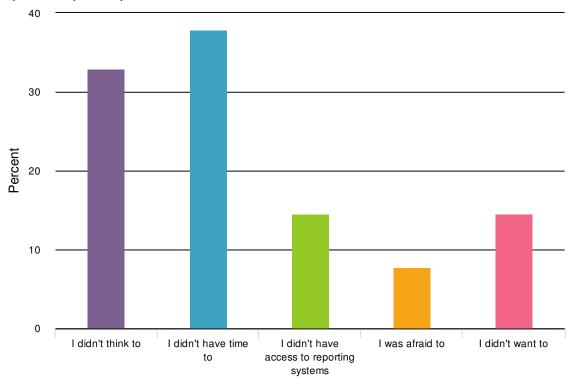
Value	Percent	Responses
Eating area	5.1%	23
Healthcare	9.9%	45
Cell	63.9%	290
On the wing	77.5%	352
Education	23.1%	105
Workshop	17.6%	80
Outdoors	6.4%	29
Toilets	9.7%	44
Recreational area	18.9%	86
Other - Write In	4.2%	19

32. Thinking about the most recent exposure, how did you report the incident? (Tick all that apply)



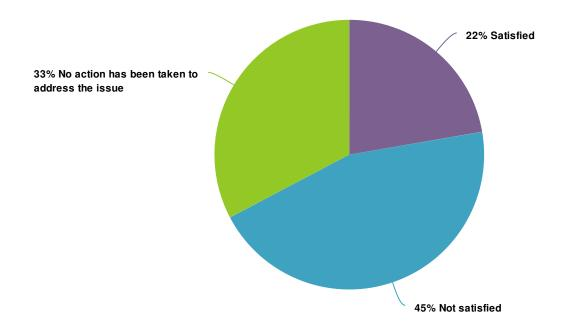
Value	Percent	Responses
Prison reporting system	68.1%	310
Contract employer reporting system	20.2%	92
Didn't report the incident	24.4%	111

33. Why didn't you report the incident?



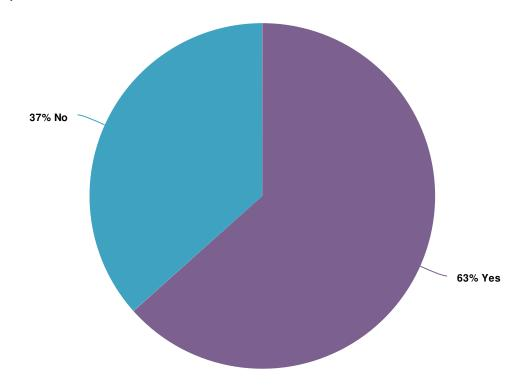
Value	Percent	Responses
I didn't think to	33.0%	34
I didn't have time to	37.9%	39
I didn't have access to reporting systems	14.6%	15
I was afraid to	7.8%	8
I didn't want to	14.6%	15

34. Were you satisfied with the action taken by the prison or your employer (if different) to prevent repetition of the incident?



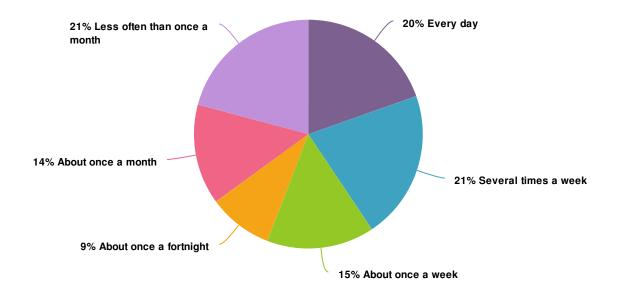
Value	Percent	Responses
Satisfied	22.3%	78
Not satisfied	45.0%	157
No action has been taken to address the issue	32.7%	114

35. Have you felt unsafe at work in the last 12 months?



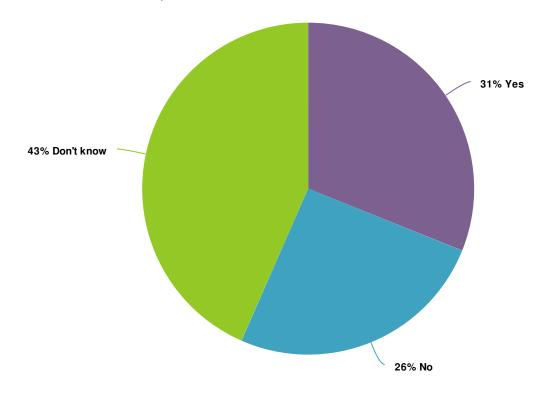
Value	Percent	Responses
Yes	63.4%	914
No	36.6%	528

36. How often have you felt unsafe at work in the last 12 months?



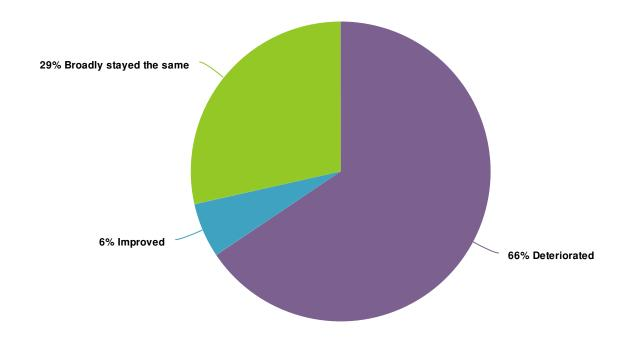
Value	Percent	Responses
Every day	19.6%	101
Several times a week	21.0%	108
About once a week	15.2%	78
About once a fortnight	9.1%	47
About once a month	14.2%	73
Less often than once a month	20.8%	107

37. Are there are up to date Risk Assessments in place to cover all the tasks you undertake and the area you work?



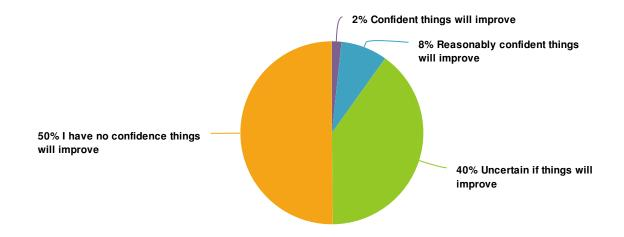
Value	Percent	Responses
Yes	31.1%	450
No	25.5%	369
Don't know	43.4%	628

38. Based on your own experience, do you believe the working environment in prisons has deteriorated or improved over the last 12 months?



Value	Percent	Responses
Deteriorated	65.6%	949
Improved	5.9%	85
Broadly stayed the same	28.5%	413

39. How confident are you that things will improve in the next 12 months?



Value	Percent	Responses
Confident things will improve	1.7%	25
Reasonably confident things will improve	8.2%	119
Uncertain if things will improve	39.9%	576
I have no confidence things will improve	50.1%	724

40. Is there anything else you want to tell us about your experience of working in prisons in the last 12 months?

