

# Transparency at the top? Senior pay and perks in UK universities

## **History**

As part of its ongoing campaign for greater transparency at the top of UK universities, the University and College Union (UCU) submitted a wide-ranging Freedom of Information request in autumn 2014. That request was designed to shine a light on the arbitrary nature of senior pay and perks in universities, and support the union's call for reform.

In January 2014, UCU wrote to business secretary Vince Cable and universities minister David Willetts to highlight the escalation of vice-chancellors' salaries for the academic year of 2012/13 and reminded them of the government's strong words on excessive pay at the top of UK universities.

The letter went on to criticise the nature of decision-making around senior pay, stating, 'What adds to the sense of unfairness and hypocrisy among staff is that vice-chancellors' pay is determined in such a secretive way. Minutes of remuneration committees are not made public, except in the most obtuse ways, and, all too often, the vice-chancellor is a member of the committee that sets their pay.'

In response to the letter, David Willetts said universities should be free to set the operation of their remuneration committee as they see fit, and that there were already lists of vice-chancellors' pay in the public domain. However, he did suggest universities may be required to provide a remuneration report as is now the norm in many public and private sector companies.

Following that exchange, UCU contacted 139 universities in February 2014 to ask for a copy of the most recent set of minutes for their remuneration committee – the body tasked with setting the vice-chancellor's pay. Just 19% of the institutions provided copies of the minutes, and in 14 cases they redacted the minutes to obscure specific information. Ninety-one HEIs refused to release a copy of their minutes and 21 did not respond by the deadline given.

## The basis for this report

Frustrated by those results and ministers' refusals to address the lack of scrutiny of senior pay and perks, UCU increased its efforts to find out the reasons behind why some vice-chancellors were seeing their pay rocket, while others saw more modest rises or even their

pay being cut. As well as researching pay rises and remuneration committee minutes, the union has asked questions about vice-chancellors' expenses.

The FOI request that forms the basis of this report was sent to 155 higher education institutions (HEIs). It asked a series of questions about spending by the vice-chancellor (or head of institution if known by a different title) on travel costs, hotel costs and expenses for the academic year 2013/14, along with a request for details of the vice-chancellor's salary and the number of other senior post-holders earning over £100,000.

The request also asked for copies of the most recently ratified minutes of the institution's remuneration committee.

### **Variety of responses**

The questions on expenditure on flights, hotels and expenses for vice-chancellors elicited a huge variation in responses with many institutions deploying exemptions under the Freedom of Information Act to avoid providing responses, and some stating the information was not held.

Overall, 24 of the 155 institutions contacted did not provide responses to any of the union's FOI requests.

Seven institutions\* simply did not respond to the request at all. The University of Sussex replied and said it would not provide any response as the request exceeded appropriate limit and fee regulations. St George's University replied, but did not put any response in to the questions leaving them blank and the University of Winchester said it did not hold the information.

Fourteen institutions\*\* employed exemptions under the Freedom of Information Act to avoid answering all the questions relating to their vice-chancellor's pay and expenses.

The remaining 131 institutions provided partial or full answers. Many used exemptions to justify their refusal to answer certain questions, while some stated the information asked for was 'not held' or 'not available'.

Only half of the HEIs (78 of 155) provided a copy of the most recently ratified minutes of their remuneration committee. Of those minutes provided, 53% (41) had been redacted while many others were summarised as to such an extent that they provided no meaningful information on decision-making criteria.

## Pay and expenses key findings

Of the responses received, the greatest amount spent on flights in the academic year 2013/14 by a vice-chancellor was £59,812 and the average was £9,706. Two-thirds of all flights were taken in business or first class.



Vice-chancellors spent an average of £3,202 on hotels in the year, with five spending more than £10,000. The average annual personal expenses bill was also just over £3,000 at £3,113. However, 10 vice-chancellors received more than £10,000 for the year and four claimed more than £20,000. The highest individual bill was £33,526.

In 2013/14, the average vice-chancellor salary for 2013/14 was £260,290. Eighteen vice-chancellors enjoyed a pay increase of more than 10%, while the largest increase was 70.2%. On average, vice-chancellors were paid 6.4 times more than an average member of their staff. The union's data also found that 20 institutions had more than 100 members of staff earning over £100,000 a year.

#### **UCU** recommends

In light of the report's findings, UCU is calling for:

- minutes of remuneration committees to be made publicly available, including detailed reasoning for pay increases
- staff and student representatives on every remuneration committee
- the publication of an annual list of the pay and benefits of vice-chancellors in all institutions who receive public funding
- \* Buckinghamshire New University Coventry University De Montfort University Edge Hill University University College London University of Southampton University of West London

\*\* Leeds Beckett University
Liverpool School of Tropical Medicine
Newcastle University
Open University
University of Bath
University of Birmingham
University of Bradford
University of Huddersfield
University of Leeds
University of Lincoln
University of Northampton
University of Sunderland
University of Warwick

University of Wolverhampton



#### Methodology

A questionnaire was emailed to the Freedom of Information department at the 155 higher education institutions.

#### They were asked:

- 1. What were the emoluments of the vice-chancellor (including benefits in kind and pension contribution) in the year ending 31 July 2014?
- 2. What were the emoluments for the vice-chancellor in the year ending 31 July 2014 within the following categories?
  - a. Remuneration
  - b. Benefits in kind
  - c. Pension contributions
- 3. How much (in pound sterling) did the vice-chancellor receive in personal expenses in the year ending 31 July 2014?
- 4. How much (in pound sterling) was spent on air fares for the vice-chancellor in the year ending 31 July 2014?
- 5. How much of the total air fare spend identified in Q5 was on the following travel classes:
  - a. Economy
  - b. Premium Economy
  - c. Business
  - d. First
- 6. How much (in pound sterling) was spent on hotel accommodation for the vice-chancellor in the year ending 31 July 2014?
- 7. How many members of staff (excluding the vice-chancellor) at the university had emoluments (excluding pension costs but including benefits in kind) within the following remuneration bands in the year ending 31 July 2014:

```
£100,000-£149,999
```

£150,000-£199,999

£200,000-£249,999

£250,000-£299,999

£300,000-£349,999

£350,000-£399,999

- 8. How many members of the university's remuneration committee are paid employees of the university?
- 9. How many independent members (defined as external and independent of the institution) of the university's governing body are members of the remuneration committee?
- 10. Is the vice-chancellor of the university a member of the remuneration committee?
- 11. We would like to request a copy of the most recently ratified minutes for the remuneration committee. Please could a copy be emailed to: <a href="www.wwilks@ucu.org.uk">wwilks@ucu.org.uk</a>.



Public authorities have 20 working days to respond to an FOI request. In cases where no response was received within the allotted time-frame, UCU chased the institution's FOI officer and allowed extra time for the request to be completed if necessary. This was done in order to gain as full a data set as possible. Out of a potential 155 respondents, all but seven have replied to UCU's FOI request.

All institutions included in this survey were given at least four weeks to respond to our request.



#### Results

A total of 148 higher education institutions responded to the FOI request.

The University of Sussex replied and said it would not provide any response as the request exceeded appropriate limit and fee regulations. St George's University replied, but did not put any response in to the questions leaving them blanks and the University of Winchester said it did not hold the information.

Fourteen institutions\*\* employed exemptions under the Freedom of Information Act to avoid answering all the questions relating to their vice-chancellor's pay and expenses.

The remaining 131 institutions provided partial or full answers. Many used exemptions to justify their refusal to answer certain questions, while some stated the information asked for was 'not held' or 'not available'.

Only half of the HEIs (78 of 155) provided a copy of the most recently ratified minutes of their remuneration committee. Of those minutes provided, 53% (41) had been redacted while many others were summarised as to such an extent that they provided no meaningful information on decision-making criteria.

Although seven institutions did not provide any overall response to our request, we have been able to get answers to questions about their vice-chancellors' remuneration and senior post holders' pay from their recently published Financial Statements. These HEIs appear in red type and are:

Buckinghamshire New University
Coventry University
De Montfort University
Edge Hill University
University College London (UCL)
University of Southampton
University of West London

Under the Freedom of Information Act 2000, a public authority is able to deploy a range of exemptions that allow information to be withheld (see Guide to Exemptions below). HEIs used a range of these exemptions to answer different questions within the overall request.

#### **Guide to exemptions**

#### Section 12

To obtain the information would exceed the reasonable time limit to obtain information as set out in the FOI Act – more than 18 hours of one employee's time or costing more than £450 to conduct the search.



#### Section 21

Reasonably accessible by other means

#### Section 22

Information Intended for Future Publication

#### Section 25

Information otherwise accessible

#### Section 27

Protecting international relations

#### Section 36

Prejudice to the Effective Conduct of Public Affairs

#### Section 40

Personal Data

#### Section 43

7

Prejudice to Commercial Interests

In some cases, a HEI answered a question stating the information requested was 'not held' or 'not available'.



## Flight expenditure

#### Questions:

- How much (in pound sterling) was spent on air fares for the vice-chancellor in the year ending 31 July 2014?
- How much of the total air fare spend identified was on the following travel classes:
  - a. Economy
  - b. Premium Economy
  - c. Business
  - d. First

#### 128 HEIs provided a value for flight expenditure.

#### 15 HEIs used an exemption as follows:

#### S12: 10

Newcastle University
Aberystwyth University
Liverpool School of Tropical Medicine
Royal Veterinary College
University of Bath
University of Bradford
University of Huddersfield
University of Lincoln
University of Warwick

#### S22: 4

Leeds Beckett University
The Open University
University of Leeds
University of Sunderland

#### S17: 1

University of Wolverhampton

#### 2 HEIs said the information was 'not held' or 'not available':

University of Winchester Brunel University



#### 3 HEIs left this question blank:

St George's University of London University of Birmingham University of Sussex

#### 7 HEIs did not provide any response to the FOI request:

Buckinghamshire New University
Coventry University
De Montfort University
Edge Hill University
University College London (UCL)
University of Southampton
University of West London

#### Class of flights taken

#### 114 HEIs provided a value for Business/First Class flight expenditure.

#### 19 HEIs used an exemption as follows:

#### Section 12

King's College London
Liverpool School of Tropical Medicine
Newcastle University
University of Bath
University of Birmingham
University of Bradford
University of Cambridge
University of Huddersfield
University of Lincoln
University of Northampton
University of Oxford
University of Warwick

#### **Section 17**

University of Wolverhampton Robert Gordon University

Aberystwyth University

#### Section 22

Leeds Beckett University
The Open University



University of Leeds University of Sunderland

#### 6 HEIs said this information was 'not held' or 'not available':

Kingston University
Plymouth University
University of the Highlands and Islands
University of the West of England
University of Winchester
Abertay University

#### 9 HEIs left this question blank:

Brunel University
Glasgow Caledonian University
Goldsmiths, University of London
Central School of Speech and Drama
Royal Veterinary College
St George's, University of London
University of Bristol
University of Sussex
University of Strathclyde

#### 7 HEIs did not provide any response to the FOI request:

Buckinghamshire New University
Coventry University
De Montfort University
Edge Hill University
University College London (UCL)
University of Southampton
University of West London



## **Top 20 spenders on air fares**

	HEI	Head of HEI	Flight expenditure 2013/14 (£)	Expenditure on Business and First Class flights 2013/14 (£)	%age of flight expenditure on usiness and First Class flights
1	London School of Economics	Professor Craig Calhoun	59811.14	59566.14	99.6%
2	Bath Spa University	Professor Christina Slade	41977.83	40794.21	97.2%
3	Middlesex University	Professor Michael Driscoll	37802.81	37802.81	100%
4	University of Oxford	Professor Andrew Hamilton	34210.71	S12	
5	University of Strathclyde	Professor Sir Jim McDonald	33508		
6	Imperial College London	Sir Keith O'Nions	32360.43	31325.53	96.8%
7	Anglia Ruskin University	Professor Michael Thorne	31490	30180	95.8%
8	London Business School	Professor Sir Andrew Likierman	29875	28988	97%
9	University of Glasgow	Professor Anton Muscatelli	27840.98	22933.73	82.4%
10	University of Nottingham	Professor David Greenaway	27556.78	21659.42	78.6%
11	University of Liverpool	Sir Howard Newby	27403	26476	96.6%
12	University of Bedfordshire	Bill Rammell	27019	26823	99.3%
13	Glasgow Caledonian University	Professor Pamela Gillies	26423.53		
14	Lancaster University	Professor Mark E Smith	23887.3	23750	99.4%
15	University of Exeter	Professor Steve Smith	23749.21	23565.21	99.2%
16	University of Edinburgh	Professor Timothy O'Shea	22358	11443	51.2%
17	University of Manchester	Professor Dame Nancy Rothwell	22256.13	15256.13	68.5%
18	Cardiff University	Professor Colin Riordan	21460.04	19996.66	93.2%
19	University of Bristol	Professor Eric Thomas	20868.83		
20	University of Cambridge	Professor Leszek Borysiewicz	20280	S12	

The average spend on air fares for vice-chancellors during 2013/14 was £9,705.75. The average percentage of overall flight expenditure spend on business and first class flights during 2013/14 was 67.6%.



## **Hotel expenditure**

#### Question:

■ How much (in pound sterling) was spent on hotel accommodation for the vice-chancellor in the year ending 31 July 2014?

#### 122 HEIs provided a value for this expenditure.

#### 18 HEIs used an exemption as follows:

#### S12: 11

Newcastle University
Aberystwyth University
Liverpool School of Tropical Medicine
Royal Veterinary College
University of Bath
University of Birmingham
University of Bradford
University of Huddersfield
University of Lincoln
University of Warwick

#### S17: 1

University of Wolverhampton

#### S22: 6

Leeds Beckett University
London South Bank University
The Open University
University of Cumbria
University of Leeds
University of Sunderland

#### 2 HEIs said the information was 'not held' or 'not available':

University of Winchester University of Sheffield

#### 6 HEIs left this question blank:

Brunel University Canterbury Christ Church University King's College London



St George's University of London University of Brighton University of Sussex

#### 7 HEIs did not provide any response to the FOI request:

Buckinghamshire New University
Coventry University
De Montfort University
Edge Hill University
University College London (UCL)
University of Southampton
University of West London

### Top 20 spenders on hotel accommodation

	HEI	Head of HEI	Hotel accommodation expenditure 2013/14 (£)
1	Glasgow Caledonian University	Professor Pamela Gillies	27271.13
2	University of Exeter	Professor Steve Smith	20329.76
3	University of Liverpool	Sir Howard Newby	12573
4	Plymouth University	Professor Wendy Purcell	11974.12
5	University of Bristol	Professor Eric Thomas	10307.21
6	University of Cambridge	Professor Leszek Borysiewicz	9363
7	University of Bolton	George Holmes	8917.2
8	University of Edinburgh	Professor Timothy O'Shea	8130
9	University of Oxford	Professor Andrew Hamilton	7790.6
10	Royal Central School of Speech and Drama	Professor Gavin Henderson	7313
11	Edinburgh Napier University	Professor Andrea Nolan	6904.47
12	Bangor University	Professor John Hughes	6730.41
13	Loughborough University	Professor Robert Allison	6680
14	University of Wales, Trinity St David	Professor Medwin Hughes	6335.4
15	Nottingham Trent University	Professor Neil Gorman	5600
16	London Business School	Professor Sir Andrew Likierman	5488
17	London School of Economics	Professor Craig Calhoun	5382.1
18	Northumbria University	Professor Andrew Wathey	5273.49
19	University of St Andrews	Professor Louise Richardson	5168.44
20	Cardiff University	Professor Colin Riordan	5152.19

The average spend on hotel accommodation for vice-chancellors during 2013/14 was £3202.05



## Vice-chancellors' expenses

#### Question:

■ How much (in pound sterling) did the vice-chancellor receive in personal expenses in the year ending 31 July 2014?

#### 125 HEIs provided a value for this expenditure.

#### 16 HEIs used an exemption as follows:

#### S12: 6

University of Bath
University of Birmingham
University of Bradford
University of Huddersfield
University of Lincoln
University of Warwick

#### S21: 1

University of Wolverhampton

#### S22: 6

Leeds Beckett University Newcastle University Northumbria University The Open University University of Leeds University of Sunderland

#### S27: 2

University of Edinburgh Robert Gordon University

#### S40: 1

Liverpool School of Tropical Medicine

#### 3 HEIs said the information was 'not held' or 'not available':

University of Winchester Glyndwr University Leeds College of Art



#### 4 HEIs did not respond to this question:

London South Bank University St George's University of London University of Northampton University of Sussex

#### 7 HEIs did not provide any response to the FOI request:

Buckinghamshire New University
Coventry University
De Montfort University
Edge Hill University
University College London (UCL)
University of Southampton
University of West London



## **Top 20 expenses**

	HEI	Head of HEI	Expenses 2013/14 (£)	Notes
1	Royal Central School of Speech and Drama	Professor Gavin Henderson	33526	
2	University of Aberdeen	Ian Diamond	23910.29	
3	Queen Mary University of London	Professor Simon Gaskell	22703.2	
4	University of Salford	Professor Martin Hall	22592.06	
5	Royal Holloway, University of London	Professor Paul Layzell	18287.47	
6	University of the West of England	Professor Steve West	18049.09	For period of 1 June 2013 - 31 July 2014.
7	Glasgow School of Art	Professor Tom Inns	13350.39	Includes travel
8	London School of Hygiene and Tropical Medicine	Professor Peter Piot	11913.51	
9	Nottingham Trent University	Professor Edward Peck	11484.89	
10	York St John University	Professor David Fleming	10518	
11	University of Bristol	Professor Eric Thomas	8840.31	
12	University of Westminster	Professor Geoff Petts	8496.07	
13	Oxford Brookes University	Professor Janet Beer	8478.55	
14	Royal Veterinary College	Professor Stuart Reid	7603.44	
15	University of St Mark and St John	Professor Cara Aitchison	6441.34	
16	University of Nottingham	Professor David Greenaway	6386.11	
17	University of Liverpool	Sir Howard Newby	5847	
18	University of South Wales	Julie Lydon	5812.56	
19	Imperial College London	Sir Keith O'Nions	5705	
20	Liverpool Institute for Performing Arts	Mark Featherstone- Witty	5623	

The average spend on expenses for vice-chancellors during 2013/14 was £3,112.61.



#### Vice-chancellors' emoluments

#### Ouestion:

■ What were the emoluments of the vice-chancellor (including benefits in kind and pension contributions) in the year ending 31 July 2014?

143 HEIs provided the overall remuneration figure for their vice-chancellor (or head of institution if not vice-chancellor).

3 HEIs used a S22 exemption and at the time of publication the information was not yet in the public domain as those three HEIs had not published their 2013/14 Financial Statements.

University of Central Lancashire University of Cumbria University of Northampton

1 HEI said this information would be available on the Charity Commission website where it was due to publish its 2013/14 Financial Statement but it had not done so.

University of Chester

7 HEIs did not provide any response to the FOI request but six of those HEIs had published their 2013/14 Financial Statements from which we were able to take this information.

#### **Published Financial Statements:**

Buckinghamshire New University
De Montfort University
Edge Hill University
University College London (UCL)
University of Southampton
University of West London

#### **Not published Financial Statement:**

Coventry University



## Top 50 highest-earning heads of institutions by total emoluments

	HEI	Head of Institution	Emoluments - all elements 2013/14 (£)	Any notes on 2013/14
			al al 20	An 20
1	Nottingham Trent University	Professor Neil Gorman	623000	Bonuses accrued over five years paid in 2013/14 (v-c retired August 2014).
2	London Metropolitan University	Professor Malcolm Gillies	453000	Accrued payment in lieu of notice of 159000
3	University of Oxford	Professor Andrew Hamilton	442000	
4	London Business School	Professor Sir Andrew Likierman	419000	
5	The Open University	Martin Bean	412000	
6	University of Birmingham	Professor Sir David Eastwood	410000	
7	University of Exeter	Professor Steve Smith	400000	58K performance-related remuneration
8	University of Bath	Professor Glynis M Breakwell	395000	
9	London School of Economics	Professor Craig Calhoun	394000	
10	University of Surrey	Sir Christopher Snowden	392000	
11	University College London (UCL)	Professor Michael Arthur	391660	Two incumbents
12	Imperial College London	Sir Keith O'Nions	389000	
13	Birkbeck, University of London	David Latchman	388000	
14	University of Sheffield	Professor Sir Keith Burnett	378000	
15	University of Nottingham	Professor David Greenaway	374000	
16	University of Liverpool	Sir Howard Newby	368000	
17	University of Warwick	Professor Nigel Thrift	348000	
18	City University London	Professor Paul Curran	346000	
19	University of Cambridge	Professor Leszek Borysiewicz	344000	
20	University of Strathclyde	Professor Sir Jim McDonald	343167	
21	King's College London	Professor Edward Byrne	324000	
22	University of Bristol	Professor Eric Thomas	321000	(Waived proportion of RC rec pay increase)
23	University of Southampton	Professor Don Nutbeam	320000	
24	London School of Hygiene and Tropical Medicine	Professor Peter Piot	313716	
25	Cranfield University	Sir Peter Gregson	310000	
26	University of Hertfordshire	Professor Quintin McKellar	309311.31	
27	University of Aberdeen	Ian Diamond	308893	
28	Aston University	Professor Julia King	307000	
29	University of Glasgow	Professor Anton Muscatelli	304674	
30	Edge Hill University	Dr John Cater	304000	
31	Plymouth University	Professor Wendy Purcell	303367.56	
32	University of Leicester	Professor Paul Boyle	303000	
33	University of St Andrews	Professor Louise Richardson	301000	



	HEI	Head of Institution	Emoluments - all elements 2013/14 (£)	Any notes on 2013/14
34	Northumbria University	Professor Andrew Wathey	300000	
35	Bath Spa University	Professor Christina Slade	299000	
36	University of the West of England	Professor Steve West	296550	
37	University of Hull	Professor Calie Pistorius	293000	
38	University of Roehampton	Professor Paul O'Prey	292074	
39	Royal Veterinary College	Professor Stuart Reid	292072.56	
40	Manchester Metropolitan University	Professor John Brooks	292000	
41	University of Manchester	Professor Dame Nancy Rothwell	291000	
42	University of Worcester	Professor David Green	291000	
43	University of Reading	Sir David Bell	290000	
44	Anglia Ruskin University	Professor Michael Thorne	289000	
45	De Montfort University	Professor Dominic Shellard	289000	
46	University of Huddersfield	Professor Bob Cryan	287000	
47	Durham University	Professor Ray Hudson	286432	
48	University of Edinburgh	Professor Timothy O'Shea	286000	
49	Liverpool Hope University	Professor Gerald Pillay	284104	
50	University of Westminster	Professor Geoff Petts	284000	

The average total emoluments for heads of institutions (including benefits in kind and pensions) in 2013/14 was £260,290.



## Vice-chancellors' emoluments showing percentage increase between 2012/13 and 2013/14

We did not request total emoluments for 2012/13 but we were able to compile this information from previously held information in order to make a comparison with the emoluments for 2013/14. It was not possible to obtain a 2012/13 figure for one HEI as it did not exist in 2012/13. That institution was The University of Wales Trinity St David.

To recap:

143 HEIs provided the overall remuneration figure for their head of institution (including one newly created institution – see below).

3 HEIs used a S22 exemption and at the time of publication the information was not yet in the public domain as those three HEIs had not published their 2013/14 Financial Statements.

University of Central Lancashire University of Cumbria University of Northampton

1 HEI said this information would be available on the Charity Commission website where it was due to publish its 2013/14 Financial Statement but it had not done so.

University of Chester

1 HEI was in its first year of operation due to a merger so there was no comparator figure for last year.

University of Wales, Trinity St David

7 HEIs did not provide any response to the FOI request but six of those HEIs had published their 2013/14 Financial Statements from which we were able to take this information.

#### **Published Financial Statements:**

Buckinghamshire New University
De Montfort University
Edge Hill University
University College London (UCL)
University of Southampton
University of West London

#### **Not published Financial Statement:**

Coventry University



## Top 50 percentage increases in emoluments between 2012/13 and 2013/14

	HEI	Head of Institution	%age change 2012/13 to 2013/14	Emoluments - all elements 2013/14 (£)	Any notes on 2013/14	Emoluments - all elements 2012/2013 (£)
1	Nottingham Trent University	Professor Neil Gorman	70.2	623000	Bonuses accrued over five years paid in 2013/14 then VC retired August 2014	366000
2	London Metropolitan University	Professor Malcolm Gillies	53.6	453000	Accrued payment in lieu of notice of 159000	295000
3	University of Portsmouth	Professor Graham Galbraith	19.8	271558		217909
4	Royal Academy of Music	Professor Jonathan Freeman-Attwood	18.0	251737		206341
5	University of Kent	Professor Dame Julia Goodfellow	16.2	265000		222000
6	Bath Spa University	Professor Christina Slade	15.7	299000		252000
7	Imperial College London	Sir Keith O'Nions	15.2	389000		330000
8	Royal Northern College of Music*	Professor Linda Merrick	14.7	159507		136000
9	Cranfield University	Sir Peter Gregson	14.5	310000		265000
10	University of Exeter	Professor Steve Smith	14.5	400000	58K performance-related remuneration	342000
11	Queen Mary University of London	Professor Simon Gaskell	14.3	275616		236160
12	De Montfort University	Professor Dominic Shellard	13.8	289000		249000
13	Guildhall School of Music and Drama	Professor Barry Ife	13.6	177000		153000
14	University of St Mark and St John	Professor Cara Aitchison	12.1	206480		181509
15	Royal College of Art**	Dr Paul Thompson	11.9	274575		242000
16	University of Strathclyde	Professor Sir Jim McDonald	11.7	343167		303000
17	University of St Andrews	Professor Louise Richardson	11.6	301000		266000
18	Leeds College of Art	Simone Wonnacott	11.0	154000		137000
19	University of Huddersfield	Professor Bob Cryan	9.4	287000		260000
20	University of London	Professor Sir Adrian Smith	8.9	168000		153000
21	Edge Hill University	Dr John Cater	8.9	304000		277000
22	University of Ulster	Professor Richard Barnett	8.1	222000		204000
23	University of Wolverhampton	Professor Geoff Layer	8.0	224000		206000
24	University of Chichester	Professor Clive Behag	7.5	195871.64		181134
25	Liverpool School of Tropical Medicine	Professor Janet Hemingway	7.3	233000		216000



	HEI	Head of Institution				
			%age change 2012/13 to 2013/14	Emoluments - all elements 2013/14 (£)	Any notes on 2013/14	Emoluments - all elements 2012/2013 (£)
26	Leeds Trinity University College	Professor Margaret House	7.2	168674		156484
27	Liverpool Hope University	Professor Gerald Pillay	7.1	284104		263943
28	University of Reading	Sir David Bell	7.0	290000		269644
29	Cardiff University	Professor Colin Riordan	7.0	271000		252000
30	York St John University	Professor David Fleming	6.9	247000		230000
31	University College London (UCL)	Professor Michael Arthur	6.7	391660	2 incumbents	365432
32	Trinity Laban Conservatoire of Music and Dance	Anthony Bowne	6.3	182560		171150
33	Birkbeck, University of London	Professor David Latchman	6.2	388000		364000
34	University of Worcester	Professor David Green	6.2	291000		273000
35	Buckinghamshire New University	Professor Ruth Farwell	6.0	216000		203000
36	University of Lincoln	Professor Mary Stuart	5.7	261000		246000
37	Glyndwr University	Professor Michael Scott	5.4	227090		214897
38	University of West London	Professor Peter John	5.2	269000		255000
39	Liverpool John Moores University	Professor Nigel P Weatherill	5.1	267800		254100
40	University of Westminster	Professor Geoff Petts	4.9	284000		270000
41	St Mary's University College Belfast	Professor Peter Finn	4.8	107604		102422
42	University of Nottingham	Professor David Greenaway	4.8	374000		357000
43	University of East Anglia	Professor Edward Acton	4.6	238000		227000
44	University of Warwick	Professor Nigel Thrift	4.6	348000		332000
45	University of Roehampton	Professor Paul O'Prey	4.5	292074		279000
46	Royal Central School of Speech and Drama	Professor Gavin Henderson	4.5	194960.25		192000
47	University of Surrey	Sir Christopher Snowden	4.3	392000		376000
48	University of Derby	Professor John Coyne	4.2	272388	Contributed 1728 to fundraising	260866
49	Kingston University	Julius Weinberg	4.1	238485		229000
50	University of Salford	Professor Martin Hall	4.0	252144.07		242000

<sup>\*</sup> The Royal Northern college of Music has advised that it supplied an incorrect salary figure for its Principal. The correct salary figure for 2013/14 should have been £144,873 rather than £159,507. The corresponding figure for 2012/13 was £137,750. This means Professor Linda Merrick received a 5.17% increase between 2012/13 and 2013/14.

<sup>\*\*</sup> The Royal College of Art has advised that it supplied an incorrect salary figure for its Principal. The correct salary figure for 2013/14 should have been £247,575 rather than £274,575. The corresponding figure for 2012/13 was £242,000. This means Dr Paul Thompson received a 2.3% increase between 2012/13 and 2013/14.



### Senior post-holders' pay

#### Question:

■ How many members of staff (excluding the vice-chancellor) at the university had emoluments (excluding pension costs but including benefits in kind) within the following remuneration bands in the year ending 31 July 2014:

£100,000-£149,999 £150,000-£199,999 £200,000-£249,999 £250,000-£299,999 £300,000-£349,999 £350,000-£399,999

143 HEIs provided figures for the numbers of staff earning above £100,000.

3 HEIs used a S22 exemption. However, the information was not yet in the public domain at those four HEIs had not published their 2013/14 Financial Statements.

University of Central Lancashire University of Cumbria University of Northampton

1 HEI said this information would be available on the Charity Commission website where it was due to publish its 2013/14 Financial Statement but it had not done so.

University of Chester

7 HEIs did not provide any response to the FOI request but six of those HEIs had published their 2013/14 Financial Statements from which we were able to take this information.

#### **Published Financial Statements:**

Buckinghamshire New University
De Montfort University
Edge Hill University
University College London (UCL)
University of Southampton
University of West London

#### **Not published Financial Statement:**

**Coventry University** 



## Top 20 spenders on senior post-holders' pay

	HEI	£100,000- £149,999	£150,000- £199,999	£200,000- £249,999	£250,00- £299,999	£300,000-	£350,000-	Overall number of employee earning £100,000-
1	University College London (UCL)	287	109	28	2	2	1	429
2	University of Oxford	274	88	25	6	3	0	396
3	Imperial College London	226	83	12	8	4	2	335*
4	University of Cambridge	223	65	14	3	4	0	309
5	King's College London	152	57	16	3	1	0	229
6	London School of Economics and Political Science	121	45	7	30	0	0	203
7	University of Edinburgh	117	43	15	1	2	0	178
8	University of Warwick	115	37	4	0	1	1	158
9	University of Glasgow	99	36	4	0	0	0	139
10	University of Nottingham	100	32	2	1	0	0	135
11	Cardiff University	120	8	0	1	0	0	129
12	University of Birmingham	88	36	4	0	0	0	128
13	University of Leeds	81	32	13	0	1	0	127
14	University of Southampton	94	22	3	1	0	0	120
15	Queen Mary University of London	84	24	8	0	0	0	116
16	City University London	88	17	6	2	0	0	113
17	Newcastle University	73	30	9	0	0	0	112
18	University of Liverpool	77	27	4	1	1	1	111
19	University of Manchester	83	15	3	1	1	0	103
20	University of Exeter	82	18	0	1	1	0	102

<sup>\*(2</sup> at £410,000-£449,999)

20 HEIs had more than 100 staff earning more than £100,000 annually.

#### **Remuneration Committees**

#### Questions:

- How many members does the university's remuneration committee have?
- How many members of the university's remuneration committee are paid employees of the university?
- How many independent members (defined as external and independent of the institution) of the university's governing body are members of the remuneration committee?
- Is the vice-chancellor of the university a member of the remuneration committee?
- We would like to request a copy of the most recently ratified minutes for the remuneration committee. Please could a copy be emailed to: vwilks@ucu.org.uk.

Some HEIs have answered these questions by referring to us their website where the information is published. In some cases, they have given us a Section 21 or Section 25 exemption – information reasonably accessible by other means. In these instances, we have taken information from the instution's website.

	Members of remuneration committee	Members who are paid employees	Independent members	VC a member	Minutes received	RC minutes redacted
Abertay University	5	0	5	NO	YES	YES
Aberystwyth University	7	1	6	YES	YES Provided for previous request	
Anglia Ruskin University	3	0	3	NO	YES	NO
Arts University Bournemouth	5	1	4	YES	NO	
Aston University	4	1	3	YES	YES	
Bangor University	8	3	5	YES	YES	NO
Bath Spa University	4	0	4	NO	NO	
Birkbeck, University of London	6	1	5	Member of one of two panels	YES	YES
Birmingham City University	6	1	5	YES	YES	Sent 14.3.14
Bishop Grosseteste University	6	0	6	NO	NO	
Bournemouth University	5	0	5	NO	YES	YES
Brunel University	6	2	4	YES	NO	
Buckinghamshire New University						
Canterbury Christ Church University	5	1	4	YES	NO	
Cardiff Metropolitan University	6	1	5	YES	YES	NO



	Members of remuneration committee	Members who are paid employees	Independent members	VC a member	Minutes received	RC minutes redacted
Cardiff University	6	4	2	YES	YES	NO
City University London	6	0	6	NO	NO	
Courtauld Institute of Art	5	1	4	YES	NO	
Coventry University						
Cranfield University	5	1	4	YES	YES	NO
De Montfort University						
Durham University	6	1	5	YES	YES	YES
Edge Hill University						
Edinburgh Napier University	5	0	5	NO	NO	
Falmouth University	5	1	4	YES	NO	
Glasgow Caledonian University	5	1	4	YES	YES	YES
Glasgow School of Art	3	0	3	NO	YES	NO
Glyndwr University	5	1	4	YES	YES	YES
Goldsmiths, University of London	4	0	4	NO plus first UK university to have student member	YES	YES
Guildhall School of Music and Drama	8	1	4 Common Councilmen and 3 Co- opted	YES	YES	NO
Harper Adams University	4	1	3	YES	YES	YES
Heriot-Watt University	5	0	5	NO	YES	YES
Heythrop College	4	1	3	YES	NO	
Imperial College London	4	0	3	NO – in attendance	NO	
Institute of Cancer Research						
Institute of Education	5	1	4	YES	YES	NO
Keele University	7	4	3	YES	NO	
King's College London	5	0	5	NO – in attendance	NO	
Kingston University	6	1	5	YES	YES	YES
Lancaster University	4	1	3	YES	NO	
Leeds Beckett University	S22	S22	S22	NO	NO	
Leeds College of Art	5	1	4	YES	YES	NO
Leeds Trinity University College	4	0	4	NO	NO	
Liverpool Hope University	4	1	3	YES	NO	
Liverpool Institute for Performing Arts	4	1	3	YES	NO - not met	



	Members of remuneration committee	Members who are paid employees	Independent members	VC a member	Minutes received	RC minutes redacted
Liverpool John Moores University	4	0	4	NO - attendee	YES	YES
Liverpool School of Tropical Medicine	4	0	4	NO	NO	
London Business School	5	1	4	YES	YES - supplied for last request and not met since	YES
London Metropolitan University	6	1	5	YES	YES	NO
London School of Economics and Political Science	10	4	6	YES	NO	
London School of Hygiene and Tropical Medicine	6	1	5	YES	NO	
London South Bank University  London University of the Arts	5 No RC - has Personnel Committee	0	5	NO	NO NO RC Com	
Loughborough University	6	2	4	YES	NO	
Manchester Metropolitan University	6	1	5	YES	YES	YES
Middlesex University	4	0	4	Speaking observer	YES	NO
Newcastle University	6	4	2	YES	NO	
Newman University College	3	0	3	NO	NO	
Northumbria University	5	1	3	YES	NO	
Norwich University of the Arts	5	1	4	YES	YES	NO
Nottingham Trent University	5	1	4	YES	NO	
Oxford Brookes University	4	0	4	NO	YES	YES
Plymouth University	4	0	4	NO	NO	
Queen Margaret University	4	0	4	NO	YES	NO
Queen Mary University of London	5	2	3	YES	NO	
Queen's University Belfast	4	0	4	NO	YES	NO
Robert Gordon University	4	0	4	NO	YES	YES
Royal Academy of Music	3	0	3	NO but attends on all remuneration matters except his own	New and not yet met	
Royal Agricultural University	5	1	4	YES	NO	
Royal Central School of Speech and Drama	4	0	4	NO	YES	NO
Royal College of Art	6	2	4	YES	NO	



	Members of remuneration committee	Members who are paid employees	Independent members	VC a member	Minutes received	RC minutes redacted
Royal College of Music	6 Finances and General Purposes Committee	1	5	NO	NO	
Royal Conservatoire of Scotland	6	1	5	YES	NO Annual Report	NO
Royal Holloway, University of London	7	2	5	YES Ex officio	YES waiting for recent ones 26.11	NO
Royal Northern College of Music	4	0	4	NO	YES	NO
Royal Veterinary College	5	1	4	YES	YES	YES
School Of Oriental and African Studies (SOAS)	6	0	5	NO	YES	YES
Sheffield Hallam University	6	4	2	YES	YES	NO
Southampton Solent University	4	0	4	NO	YES	YES
St George's University of London	5	1	4	YES	NO	
St Mary's University College Belfast	4	0	4	NO	YES	NO
St Mary's University, Twickenham	5	1	4	YES	NO	
Staffordshire University	4	1	3	YES	NO	
Swansea University	6	1	5	YES	YES	YES
Teesside University	5	1	4	YES	NO	
The Open University	4	0	4	NO	YES	NO
Trinity Laban Conservatoire of Music and Dance	4	0	4	NO	NO	
University Campus Suffolk	4 members 2 attendance	0	0	NO	NO	
University College Birmingham	4	0	4	NO	NO	
University College London (UCL)						
University for the Creative Arts	6	0	6	NO	YES	YES
University of Aberdeen	5	0	5	NO	NO 2 Background Notes	NO
University of Bath	5	3	2	YES	YES	YES
University of Bedfordshire	4	1	3	YES	YES	YES
University of Birmingham	6	4	2	YES	NO	
University of Bolton	7	5	2	YES	NO	
University of Bradford	not answered	not answered	not answered	not answered	NO	
University of Brighton	5	1	4	YES	YES	YES
University of Bristol	6	1	5	YES	YES	YES
University of Cambridge	5	3	1	YES	YES	YES



	Members of remuneration committee	Members who are paid employees	Independent members	VC a member	Minutes received	RC minutes redacted
University of Central Lancashire	3	0	3	NO	NO	
University of Chester	7	1	6	YES	YES	NO
University of Chichester	4	0	4	NO	NO	
University of Cumbria	5	1	4	YES	YES	YES
University of Derby	5	1	4	YES	YES	YES
University of Dundee	4	0	4	NO – in attendance	YES	YES
University of East Anglia	4	1	3	YES	YES - sent for previous request	
University of East London	5	1	4	YES	NO	
University of Edinburgh	4	0	4	NO	YES	YES
University of Essex	7	2	5	YES	NO	
University of Exeter	7	5	2	YES	YES	YES
University of Glasgow	5	1	4	YES	YES	NO
University of Gloucestershire	5	0	5	NO	YES	YES
University of Greenwich	6	1	5	YES	YES	NO
University of Hertfordshire	5	0	5	NO - in attendance	NO	
University of Huddersfield	S12	S12	S12	S12	NO	
University of Hull	5	1	4	YES	YES	YES
University of Kent	4	0	4	NO - advisory	YES	YES
University of Leeds	5	1	4	YES	NO – Annual Report	NO
University of Leicester	RC split into 3 panels: A:7 B1:5 B2:6	A:2 B1:3 B2:4	A:5 B1:2 B2:2	YES	YES	YES
University of Lincoln	S12	S12	S12	S12	NO	
University of Liverpool	5	1	4	YES	NO	
University of London	5	1	4	YES	NO	
University of Manchester	5	1	4	YES	NO	
University of Northampton	8	1	6	YES	NO	
University of Nottingham	6	1	5	YES	YES	YES
University of Oxford	6	1	3	NO	YES	YES
University of Portsmouth	6	1	5	YES	NO	
University of Reading	6	1	5	YES	YES	NO
University of Roehampton	5	1	4	YES	NO	
University of Salford	5	1	4	YES	YES	YES



	Members of remuneration committee	Members who are paid employees	Independent members	VC a member	Minutes received	RC minutes redacted
University of Sheffield	6	4	2	YES	NO	
University of South Wales	6	1	5	YES	YES Note no VC pay increase for 5 years	YES
University of Southampton						
University of St Andrews	6	S25.1 Web	S25.1 Web	YES	YES	YES
University of St Mark and St John	3	0	3	NO	NO	
University of Stirling	4	0	4	NO	YES	NO
University of Strathclyde	6	1	5	YES	YES	NO
University of Sunderland	5	0	5	NO	YES	YES
University of Surrey	8	1	4	YES	YES	NO
University of Sussex					NO	
University of the Highlands and Islands	6	1	5	YES	YES	YES
University of the West of England	5	Not available	Not available	YES	YES	NO
University of the West of Scotland	4	0	4	NO	NO	
University of Ulster	5	1	4	YES	YES	NO
University of Wales, Trinity St David	To follow	To follow	To follow	To follow	YES	NO
University of Warwick	6	3	3	YES	NO	
University of West London						
University of Westminster	5	1	4	YES	YES	NO
University of Winchester	6	0	6	NO	NO	
University of Wolverhampton	S21	S21	S21	S21	YES	NO
University of Worcester	6	1	5	YES	YES	NO
University of York	7	3	4	YES	NO	
Writtle University College	4	1	3	YES	NO	
York St John University	6	1	4	YES	NO	

#### V-C membership of Remuneration Committee

140 institutions responded to the question asking if their vice-chancellor was a member of the remuneration committee. Eighty-nine said they were and a further 10 said they could attend. One said they did not have a remuneration committee and 15 refused to answer.

Over two-thirds of vice-chancellors (71%) at universities who did respond to the question are either members of the remuneration committee or can attend.

Other responses given included:



In attendance – 7
Imperial College London
King's College London
Liverpool John Moore's University
University Campus Suffolk
University of Dundee
University of Hertfordshire
Royal Academy of Music

Member of one of two panels – 1 Birkbeck, University of London

Advisory – 1 University of Kent

Speaking observer – 1 Middlesex University

No Remuneration Committee – 1 London University of the Arts

Section 12 – 2 University of Huddersfield University of Lincoln

Section 21 – 1 University of Wolverhampton

Section 22 – 1 Leeds Beckett University

Information to follow – 1 University of Wales, Trinity St David

Question left blank – 3 Institute of Cancer Research University of Bradford University of Sussex

No answer to FOI request – 7
Buckinghamshire New University
Coventry University
De Montfort University
Edge Hill University
University College London (UCL)



## University of Southampton University of West London

#### **Minutes provided**

50% of the HEIs (78 of 155) provided a copy of the most recently ratified minutes of their Remuneration Committee.

Of those minutes provided, 53% (41) had been redacted.

43% of the HEIs (66 Of 155) refused to provide a copy of the most recently ratified minutes of their Remuneration Committee.

Other responses were:

HEI has no Remuneration Committee – 1 London University of the Arts

Remuneration Committee new and not yet met – 1 Royal Academy of Music

Question left blank – 1 Institute of Cancer Research

No overall answer to FOI request – 7
Buckinghamshire New University
Coventry University
De Montfort University
Edge Hill University
University College London (UCL)
University of Southampton
University of West London
University of Sussex



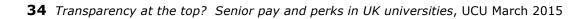
## **Appendix**

#### Full data table for 155 HEIs

HEI	VC Emoluments - all elements 2013-14	VC Emoluments - all elements 2012-13	%age change 2012/13 to 2013/14	Number of times VC's salary is greater than average staff salary	VC air fares	Economy	Premium Economy	Business	First	%age of flight expenditure on Business and First Class	Hotel accommodation	VC personal expenses	Total employees £100,000- £399,999
Abertay University	191000	188000	1.6	5.0	3988.48	not held	not held	not held	not held		1534.62	1861.31	2
Aberystwyth University	243000	252000	-3.6	7.1	S12	S12	S12	S12	S12		S12	1192.6	3
Anglia Ruskin University	289000	285000	1.4	7.8	31490	1310	0	30180	0	95.8	3540	218.08	14
Arts University Bournemouth	204523.96	205345	-0.4	5.2	2995.32	0	0	0	2995.32	100	3395.31	472.46	
Aston University	307000	310753	-1.2	8.1	18625.18	962.21	0	12148.22	5514.75	94.8	1162.09	4163.68	27
Bangor University	223424	221000	1.1	6.6	11373.55	2070.17	0	9303.38	0	81.8	6730.41	514.99	18
Bath Spa University	299000	252000	15.7	7.2	41977.83	1183.62	0	40794.21	0	97.2	3906.72	1257	3
Birkbeck, University of London	388000	364000	6.2	8.9	0	0	0	0	0		0	1018.5	6
Birmingham City University	245271	295057	-16.9	5.6	8292.7	0	0	8292.7	0	100	3495.94	145.1	6
Bishop Grosseteste University	156543	159006	-1.6	4.3	2510	718	1792	0	0	0	935	0	0
Bournemouth University	251000	244000	2.8	6.1	549.75	549.75	0	0	0	0	1741.45	148.5	7
Brunel University	261000	264000	-1.1	6.2	Do not hold							3026.9	26
Buckinghamshire New University	216000	203000	6	5.2									2



HEI	VC Emoluments - all elements 2013-14	VC Emoluments - all elements 2012-13	%age change 2012/13 to 2013/14	Number of times VC's salary is greater than average staff salary	VC air fares	Economy	Premium Economy	Business	First	%age of flight expenditure on Business and First Class	Hotel accommodation	VC personal expenses	Total employees £100,000- £399,999
Canterbury Christ Church University	194000	321000	-65.5	5.4	1921.35	0	0	1921.35	0	100		328.99	3
Cardiff Metropolitan University	229058	225916	1.	5.3	19190.53	0	0	19190.53	0	100	4286	1337.57	7
Cardiff University	271000	252000	7.0	6.0	21460.04	1463.38	0	19996.66	0	93.2	5152.19	1657.97	129
City University London	346000	345000	0.3	6.3	6612	227	0	6385	0	96.6	766	4601.27	113
Courtauld Institute of Art	208000	206000	1	4.2	4931.75	4931.75	0	0	0		746.07	352.02	0
Coventry University		257381											
Cranfield University	310000	265000	14.5	8.0	13980.16	0	0	13980.16	0	100	1049.43	943.7	32
De Montfort University	289000	249000	13.8	6.7									10
Durham University	286432	283000	1.2		15586	246	0	15340	0	98.4	4155.95	1700.22	27
Edge Hill University	304000	277000	8.9	9.0									5
Edinburgh Napier University	218310.12	250000	-14.5	5.2	13280.9	4653.26	0	9659.58	0	72.7	6904.47	0	4
Falmouth University	229657.71	254057	-10.6	6.1	4617.63	4617.63	0	0	0		2423.48	1411.37	4
Glasgow Caledonian University	266000	264000	0.8	5.4	26423.53	Economy for short, Business for long					27271.13	1363.4	14
Glasgow School of Art	142000	153000	-7.7	3.4	9745.28	0	0	9745.28	0	100	1417.11	13350.39 inc travel	2
Glyndwr University	227090	214897	5.4	6.0	4280.33	1113.99	0	3166.95	0	74	3552.38	0	1
Goldsmiths, University of London	266000	261000	1.9	5.4	5275.88						3870.69	655.53	4





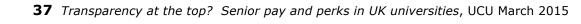
HEI	VC Emoluments - all elements 2013-14	VC Emoluments - all elements 2012-13	%age change 2012/13 to 2013/14	Number of times VC's salary is greater than average staff salary	VC air fares	Economy	Premium Economy	Business	First	%age of flight expenditure on Business and First Class	Hotel accommodation	VC personal expenses	Total employees £100,000- £399,999
Guildhall School of Music and Drama	177000	153000	13.6	2.5	1400	1400	0	0	0	0	1500	1300	2
Harper Adams University	177000	173879	1.8	6.1	920.43	920.43	0	0	0	0	2502	Web	2
Heriot-Watt University	237000	253000	-6.8	5.2	5182.63	287.77	0	4894.86	0	94.5	3188.32	282.8	26
Heythrop College	10920	10500	3.8	0.3	494.87	494.87	0	0	0	0	438.93	259.6	1
Imperial College London	389000	330000	15.2	8.1	32360.43	1034.9	0	31325.53	0	96.8	4923.3	5705	335
Institute of Cancer Research	234038.32	244000	-4.3	5.3	986.23	0	0	986.23	0	100	0	349.04	30
Institute of Education	221271.19	236768	-7	4.2	11412.75	0	0	0	11412.75	100	994.82	74.8	13
Keele University	270000	267000	1.1	7.3	3774.6	0	0	3774.6	0	100	1788.66	340.7	19
King's College London	324000	321000	0.9	6.1	7778.86	S12	S12	S12	S12			2933.51	229
Kingston University	238485	229000	4.1	5.5	10343	Not held	Not held	Not held	Not held		2671.47	405.77	10
Lancaster University	281000	271000	3.6	6.7	23887.3	137.3	0	23750	0	99.4	3899.82	93.01	25
Leeds Beckett University	251000	245000	2.4	7.2	S22	S22	S22	S22	S22		S22	S22	7
Leeds College of Art	154000	137000	11	5.4	0	0	0	0	0		145.5	n/a	0
Leeds Trinity University College	168674	156484	7.2	4.7	610	610	0	0	0	0	1584	1382	0
Liverpool Hope University	284104	263943	7.1		15082.37	206.6	0	14875.77	0	98.6	2082.68	191.16	6
Liverpool Institute for Performing Arts	141731	144801	-2.2	4.3	0	0	0	0	0		1034	5623	0



HEI	VC Emoluments - all elements 2013-14	VC Emoluments - all elements 2012-13	%age change 2012/13 to 2013/14	Number of times VC's salary is greater than average staff salary	VC air fares	Economy	Premium Economy	Business	First	%age of flight expenditure on Business and First Class	Hotel accommodation	VC personal expenses	Total employees £100,000- £399,999
Liverpool John Moores University	267800	254100	5.1	6.5	13936	665	0	13271	0	95.2	4259	405 business not personal expenses	11
Liverpool School of Tropical Medicine	233000	216000	7.3		S12	S12	S12	S12	S12		S12	S40	18
London Business School	419000	405000	3.5	5.9	29875	887	0	28988	0	97%	5488	4284	68
London Metropolitan University	453000 Accrued payment in lieu of notice of 159000	295000	53.6	9.8	209.98	209.98	0	0	0	0	0	1966.4	5
London School of Economics and Political Science	394000	480000	-21.8	7.9	59811.14	255	0	59566.14	0	99.6%	5382.1	5622.98	203
London School of Hygiene and Tropical Medicine	313716	317000	-1.0	5.1	7820.96	171.61	7608.65	40.75 flight change		0.5	3021.41	11913.51	26
London South Bank University	158066.77	233000	-47.4	3.9	132.1	132.1	0	0	0	0	S22		11
London University of the Arts	249325	244436	2	6.3	430.36				Not allowed	0	1836.68	156.07	9
Loughborough University	221450	230682	-4.2	6.1	12749.14	0	323.5	12425.64	0	97.5	6680	709.4	16
Manchester Metropolitan University	292000	285000	2.4	8.0	0	0	0	0	0		780.55	74.4	14
Middlesex University	273000	316000	-15.8	8.2	37,802.81			37,802.81		100	2,920.85	4,205.49	22
Newcastle University	282000	279600	0.9	5.9	S12.1	S12.1	S12.1	S12.1	S12.1		S12.1	S22	112



HEI	VC Emoluments - all elements 2013-14	VC Emoluments - all elements 2012-13	%age change 2012/13 to 2013/14	Number of times VC's salary is greater than average staff salary	VC air fares	Economy	Premium Economy	Business	First	%age of flight expenditure on Business and First Class	Hotel accommodation	VC personal expenses	Total employees £100,000- £399,999
Newman University College	157694	153409	2.7	4.2	0	0	0	0	0		0	1435.75	0
Northumbria University	300000	296000	1.3	7.5	10156.94	2895.49	0	7261.45	0	71.5	5273.49	S22	26
Norwich University of the Arts	174459	168961	3.2	5.2	4018.95	0	0	4018.95	0	100	2148.19	2163.75	1
Nottingham Trent University	623000* Bonuses accrued over 5 years	366000	70.2	15.5	15000	0	0	15000	0	100	5600	11484.89	11
Oxford Brookes University	253000	247000	2.4	6.3	5272	198.6	1259.05	0	3814.35	72.4	1152.55	8478.55	12
Plymouth University	303367.56	330038	-8.8	7.5	15886.02	Not recorded	Not recorded	Not recorded	Not recorded		11974.12	729.4	23
Queen Margaret University	201049	209000	-4	4.7	6605.69	328.81	0	6276.88	0	95	1262.12	209	1
Queen Mary University of London	275616	236160	14.3	5.9	11063.63	0	0	11063.63	0	100	4721.2 *	22703.2*	116
Queen's University Belfast	234000	230000	1.7	5.3	11537.77	1344	0	10193.77	0	88.4	3364.49	198.64	87
Robert Gordon University	260828	257791	1.2	6.0	5633.53	S17	S17	S17	S17		2297.17	S27	4
Royal Academy of Music	251737	206341	18	3.6	3341	0	0	3341 Long haul flights for Far East audition trips	0	100	410	2620	0
Royal Agricultural University	163000	161000	1.2	5.4	14020	0	0	12356	1664 special offer	88.1	1304	1372	0



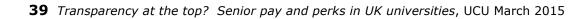


HEI	VC Emoluments - all elements 2013-14	VC Emoluments - all elements 2012-13	%age change 2012/13 to 2013/14	Number of times VC's salary is greater than average staff salary	VC air fares	Economy	Premium Economy	Business	First	%age of flight expenditure on Business and First Class	Hotel accommodation	VC personal expenses	Total employees £100,000- £399,999
Royal Central School of Speech and Drama	194960.25	192000	4.5	4.5	7157		6655				7313	33526	2
Royal College of Art**	274575	242000	11.9	4.7	5486.25	5486.25	0	0	0	0	2393.5	2586.27	3
Royal College of Music	203578	200224	1.6	4.9	14905	0	0	14905	0	100	1998	174	2
Royal Conservatoire of Scotland	143625	142000	1.1	2.9	4327	4327	0	0	0	0	3453	296	0
Royal Holloway, University of London	274000	271000	1.1	8.6	15004.96	0	0	15004.96	0	100	1616.13	18287.47	25
Royal Northern College of Music*	159507	136000	14.7	3.5	5641	464	5177	0	0	0	2559	0	0
Royal Veterinary College	292072.56	295000	-1.0	7.1	S12	default choice					S12	7603.44	9
School Of Oriental and African Studies (SOAS)	220821	220911	0	4.8	403.52	403.52	0	0	0	0	212.55	0	4
Sheffield Hallam University	217150	246000	-13.3	6.3	6385.71	0	0	6385.71	0	100	4258.72	1325.31	12
Southampton Solent University	246213	238862	3	6.7	1909.59	0	0	1909.59	0	100	2973.5	0	6
St George's University of London	264000	270000	-2.3	3.8									42
St Mary's University College Belfast	107604	102422	4.8	2.8	2457	2457	0	0	0	0	2281	3759	0
St Mary's University, Twickenham	162000	164000	-1.2	2.5	144.17	144.17	0	0	0	0	0	2280.59	0
Staffordshire Jniversity	195000	201000	-3.1	5.6	4231.51	0	1025.1	3206.41	0	75.8	1552.75	0	3
Swansea University	244000	241000	1.2	6.7	5922.72	477.41	2763	2682.31	0	45.3	3648.14	523.4	28

Transparency at the top? Senior pay and perks in UK universities, UCU March 2015

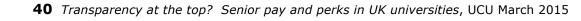


HEI	VC Emoluments - all elements 2013-14	VC Emoluments - all elements 2012-13	%age change 2012/13 to 2013/14	Number of times VC's salary is greater than average staff salary	VC air fares	Economy	Premium Economy	Business	First	%age of flight expenditure on Business and First Class	Hotel accommodation	VC personal expenses	Total employees £100,000- £399,999
Teesside University	282683	301328	-6.6	7.1	0	0	0	0	0		1624.5	46	6
The Open University	412000	407000	1.2	9.6	S22	S22	S22	S22	S22		S22	S22	21
Trinity Laban Conservatoire of Music and Dance	182560	171150	6.3	4.1	4650	488	0	4162	0	89.5	1890	4693 inc. travel	0
University Campus Suffolk	138424.67	163000	-17.8	3.5	561.35	561.35	0	0	0	0	0	871.59	1
University College Birmingham	231378	243000	-4.8	6.6	2788	0	0	2788	0	100	872	1817	7
University College London (UCL)	391660	365432	6.7	8.4									429
University for the Creative Arts	184753.74	179543	2.8	4.7	1125.45	0	1125.45	0	0	0	668.54	1163.87	1
University of Aberdeen	308893	306000	0.9	7.1	16231.79	16231.79	0	0	0		2000.91	23910.29	68
University of Bath	395000	384000	2.9	11.4	S12	S12	S12	S12	S12		S12	S12	58
University of Bedfordshire	251000	253000	-0.8	6.0	27019	197	0	26500	323	99.3	3247	3885	9
University of Birmingham	410000	400000	2.4	10.3		S12	S12	S12	S12		S12	S12	128
University of Bolton	229400	228300	0.5	5.5	8803.23	0	1156.25	7646.98	0	86.9	8917.2	0	3
University of Bradford	193000	197725	-2.4	5.6	S12	S12	S12	S12	S12		S12	S12	7
University of Brighton	214533	214519	0	5.9	0	0	0	0	0			1887.47	4
University of Bristol	321000 (Waived proportion of RC rec pay increase)	321000	0	7.3	20868.83	All local		All int.			10307.21	8840.31	98





HEI	VC Emoluments - all elements 2013-14	VC Emoluments - all elements 2012-13	%age change 2012/13 to 2013/14	Number of times VC's salary is greater than average staff salary	VC air fares	Economy	Premium Economy	Business	First	%age of flight expenditure on Business and First Class	Hotel accommodation	VC personal expenses	Total employees £100,000- £399,999
University of Cambridge	344000	334000	2.9	7.6	20280	S12	S12	S12	S12		9363	1154	309
University of Central Lancashire	S22	261000			0		0	0	0		0	340.6	
University of Chester	CC web	245315			0	0	0	0	0		0	0	
University of Chichester	195871.64	181134	7.5	5.0	2748.95	137.7	0	2611.25	0	95	747.1	3200.48	2
University of Cumbria	S22	194141			227.5	227.5	0	0	0	0	S22	22.5	
University of Derby	272388 Contributed 1728 to fundraising	260866	4.2	9.3	2801.42	755.61		2045.81		73	1832.01	3354.98	13
University of Dundee	227000	222000	2.2	6.1	8970.43	2465.46	0	6504.97	0	72.5	1135.15	1554.37	22
University of East Anglia	238000	227000	4.6	7.3	0	0	0	0	0		1756.58	314.4	36
University of East London	257827.91	266000	-3.2	5.7	0	0	0	0	0		0	176.4	21
University of Edinburgh	286000	286000	0	6.3	22358	8733	2182	2663	8780	51.2	8130	S27.1	178
University of Essex	267500	263320	1.6	6.2	9389.02	3788.77	0	5600.25	0	59.7	2212.09	170.66	24
University of Exeter	400000 58000 bonus	342000	14.5	8.5	23749.21	184	0	23380.01	185.2	99.2	20329.76	0	102
University of Glasgow	304674	299000	1.9	7.2	27840.98	4907.25	0	22933.73	0	82.4	4606.1	2959	139
University of Gloucestershire	188960	191000	-1.1	4.7	0	0	0	0	0		967.2	535.1	2
University of Greenwich	250069	258456	-3.4	6.2	2079.55			2079.55		100	118.5	Web	10



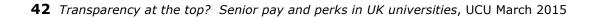


HEI	VC Emoluments - all elements 2013-14	VC Emoluments - all elements 2012-13	%age change 2012/13 to 2013/14	Number of times VC's salary is greater than average staff salary	VC air fares	Economy	Premium Economy	Business	First	%age of flight expenditure on Business and First Class	Hotel accommodation	VC personal expenses	Total employees £100,000- £399,999
University of Hertfordshire	309311.31	307000	0.7	7.4	6196.72	0	6196.72	0	0	0	1303.58	879.41	16
University of Huddersfield	287000	260000	9.4	7.7	S12	S12	S12	S12	S12		S12	S12	6
University of Hull	293000	321000	-9.6	6.9	0	0	0	0	0		1179.28	3581.18	17
University of Kent	265000	222000	16.2	8.3	6886.75	0	0	6886.75	0	100	4284.15	2881.39	21
University of Leeds	265000	325000	-22.6	6.9	S22	S22	S22	S22	S22		S22	S22	127
University of Leicester	303000	299000	1.3	7.4	0	0	0	0	0		390	971.79	89
University of Lincoln	261000	246000	5.7	6.2	S12	S12	S12	S12	S12		S12	S12	8
University of Liverpool	368000	360000	2.2	9.4	27403	927	0	26476	0	96.6	12573	5847	111
University of London	168000	153000	8.9	4.5	12322.9	254.65	0	12068.25	0	97.9	2147.71	1531.12	8
University of Manchester	291000	292000	-0.3	6.4	22256.13	0	0	15256.13	0	68.6	2794.54	86.71	103
University of Northampton	S22	233365			S12	S12	S12	S12	S12		S12		
University of Nottingham	374000	357000	4.8	7.9	27556.78	589.07	5307.75	21659.42	0	78.6	3596.32	6386.11	135
University of Oxford	442000	434000	1.8	9.6	34210.71	S12	S12	S12	S12		7790.6	145	396
University of Portsmouth	271558	217909	19.8	7.4	4278	0	0	4278	0	100	1027.95	0	5
University of Reading	290000	269644	7.0	6.4	8339.16	379.76	0	7959.4	0	95.5	4.428.76	3294.69	42
University of Roehampton	292074	279000	4.5	6.0	8708	0	0	8708	0	100	1487	1088.43	6
University of Salford	252144.07	242000	4.0	5.7	12455.02	1673.38	0	10781.64	0	86.6	4856.12	22592.06	12

Transparency at the top? Senior pay and perks in UK universities, UCU March 2015



HEI	VC Emoluments - all elements 2013-14	VC Emoluments - all elements 2012-13	%age change 2012/13 to 2013/14	Number of times VC's salary is greater than average staff salary	VC air fares	Economy	Premium Economy	Business	First	%age of flight expenditure on Business and First Class	Hotel accommodation	VC personal expenses	Total employees £100,000- £399,999
University of Sheffield	378000	374000	1.1	10.3	6677.99	0	0	6677.99	0	100	Not separated from travel	553.49	95
University of South Wales	196250	216672	-10.4		2072.9	2072.9	0	0	0	0	1949.52	5812.56	8
University of Southampton	320000	334000	-4.4	7.5									120
University of St Andrews	301000	266000	11.6	6.2	15402.66	1326.74	0	10698.17	0	69.5	5168.44	539.48	28
University of St Mark and St John	206480	181509	12.1	6.2	4614.65	0	0	4614.65	0	100	907.03	6441.34	1
University of Stirling	247165	238000	3.7	7.0	13535	2563	0	10871	0	80.3	4897	1417	8
University of Strathclyde	343167	303000	11.7	9.4	33,508						4,191	550.7	26
University of Sunderland	228000	226000	0.9	6.8	S22	S22	S22	S22	S22		S22	S22	3
University of Surrey	392000	376000	4.3	8.5	6777.75	0	0	6777.75	0	100	405.75	142	47
University of Sussex	280000	278000	0.7	6.4									40
University of the Highlands and Islands	198000	221000	-11.6	4.9	4506	not held	not held	not held	not held		3402	1389	2
University of the West of England	296550	314632	-6.1	7.3	11427.69 (1 June 2013-31 July 2014)	Not available	Not available	Not available	Not available		1743.93	18049.09 (1 June 2013- 31 July 2014)	10
University of the West of Scotland	214000	235000	-9.8	6.1	16277.68	480.16	0	15797.52	0	97.1	2398.04	3362.03	4
University of Ulster	222000	204000	8.1	5.6	7121.27	655.92	0	0	6465.35	90.8	651.87	444.42	8





HEI	VC Emoluments - all elements 2013-14	VC Emoluments - all elements 2012-13	%age change 2012/13 to 2013/14	Number of times VC's salary is greater than average staff salary	VC air fares	Economy	Premium Economy	Business	First	%age of flight expenditure on Business and First Class	Hotel accommodation	VC personal expenses	Total employees £100,000- £399,999
University of Wales, Trinity St David	250871	Not created	n/a	7.4	0	0	0	0	0		6335.4	5110	5
University of Warwick	348000	332000	4.6	8.1	S12	S12	S12	S12	S12		S12	S12	158
University of West London	269000	255000	5.2	6.2									5
University of Westminster	284000	270000	4.9	6.1	3212.33	392.89	2470.2	349.24 upgrade from PE flight on return	0	11	3792.05	8496.07	15
University of Winchester	234456	222761	5	7.0	Not available	Not available	Not available	Not available	Not available		Not available	Not available	2
University of Wolverhampton	224000	206000	8	6.2	S17	S17	S17	S17	S17		S17	S21	4
University of Worcester	291000	273000	6.2	10.3	9621.6	158	224.9	9238.7	0	96	2366.67	1930.69	2
University of York	259145	276951	-6.9	6.0	9841.5	831.1	0	9010.4	0	91.6	3049.22	74	35
Writtle University College	129000	130000	-0.8	3.8	0	0	0	0	0		0	0	0
York St John University	247000	230000	6.9	6.4	2012	0	0	2012	0	100	1883	10518	4
Average	260290	253801	1.7	6.4	9705.75					67.6	3202.05	3112.61	37

<sup>\*</sup> The Royal Northern college of Music has advised that it supplied an incorrect salary figure for its Principal. The correct salary figure for 2013/14 should have been £144,873 rather than £159,507. The corresponding figure for 2012/13 was £137,750. This means Professor Linda Merrick received a 5.17% increase between 2012/13 and 2013/14.



<sup>\*\*</sup> The Royal College of Art has advised that it supplied an incorrect salary figure for its Principal. The correct salary figure for 2013/14 should have been £247,575 rather than £274,575. The corresponding figure for 2012/13 was £242,000. This means Dr Paul Thompson received a 2.3% increase between 2012/13 and 2013/14.